


## 94333MRE

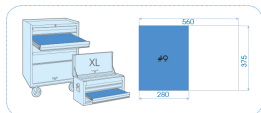
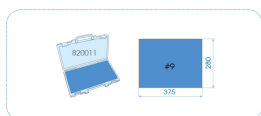

















**M** 1/2" Steckschlüsselset, metrisch mit Zubehör, EVAWAVE - 33 tlg.

Einlage leer : EF4333

Gewicht (Kg) : 5.3

■ #9



		Series	Content
		<b>1/2"</b>	4335M 8, 9, 10, 11, 12, 13, 14, 15, 16, 17, 18, 19, 20, 21, 22, 23, 24, 25, 26, 27, 28, 29, 30, 32
		<b>1/2"</b>	4572 457212 (300 mm)
		<b>1/2"</b>	4755G 475510G
		<b>1/2"</b>	4452F 445215F (375 mm)
		<b>1/2"</b>	4791 4791
		<b>1/2"</b>	4251 75, 125, 250 mm
		<b>1/2"</b>	4635 16, 20.8 mm



**KING TONY**

*Enjoy your work*