

4532MRE10





















M 1/2" Sechskant-Steckschlüssel-Satz mit Zubehör, metrisch - 32 tlg

Gewicht (Kg) : 6.34
 Leere Box : 820011K (422 x 372 x 92 mm)

■ EVA #9 (375x280mm)



		Series	Content
		 1/2"	4335M 8, 9, 10, 11, 12, 13, 14, 15, 16, 17, 18, 19, 20, 21, 22, 23, 24
		 1/2"	4235M 10, 13, 16, 17, 18, 19, 21, 22, 24
			4773GS 477310GS
			4791 4791
			4572 457212 (300 mm)
			4251 425105 (125 mm), 425110 (250 mm)
			4453F 445315F (375 mm)
		820011K	820011K



KING TONY

Enjoy your work