



















995156MRE



Plateau EVAWAVE de clés mâles, douilles tournevis 1/2", et embouts de vissage 1/4" - 56 pièces

- #11 (485 x 320 mm)
- Dimension spéciale pour tiroirs de servantes modulables 874516BA



		Series		Content
		1/2"	4033	T20, T25, T27, T30, T40, T50, T55, T60, T70
		1/2"	4035	H4, H5, H6, H7, H8, H10, H12, H14, H17, H19
			1147R	T10H, T15H, T20H, T25H, T27H, T30H, T40H, T45H, T50H
			1120MR	H1.5, H2, H2.5, H3, H4, H5, H6, H7, H8
		1/4"	1025P	PH1, PH2, PH3
		1/4"	1025Z	PZ1, PZ2
		1/4"	1025T	T10, T15, T20, T25, T27, T30, T40
		1/4"	1025H	H3, H4, H5, H6



KING TONY

Enjoy your work



2142

2142