
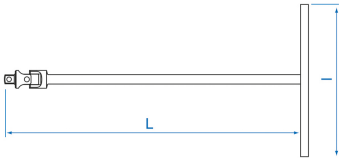



4795



1/2" T-wrench with square driver

- Square drive 1/2"
- Incorporated universal joint
- Chrome plated finish



	Square drive	L (mm)	l (mm)	Weight (g)
479518	1/2"	460	200	567
479536	1/2"	900	200	1000