
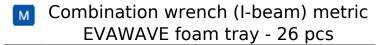


Home > Storage and tool sets > EVAWAVE foam tray set > 912D26MRE

912D26MRE






Empty tray: EF1226

LxW Dimensions (mm): 560x375

Weight (kg): 5.9

#6





| KING TONY | Series | Content |
|-----------|--------|--|
| 30 | 1062 | 6, 7, 8, 9, 10, 11, 12, 13, 14, 15, 16, 17, 18, 19, 20, 21, 22, 23, 24, 25, 26, 27, 28, 29, 30, 32 |