









44904MP












M 1/2" 6 pts Impact wheel socket set - 4 pcs

- Material: chrome molybdenum alloy steel.
- Rotating coating preventing damage to alloy rims during use (except sizes 15 and 22 mm).
- Color mark to identify the dimension.

Contents	DR	Applicable vehicle	Size mm	L mm
  494515MX	1/2"	Smart	15	85.0
  494522MX	1/2"	Opel	22	85.0
  9BW4501	1/2"	Mercedes Benz	17	85.5
  9BW4502	1/2"	Hyundai/Kia	21	85.5



		Series		Content
			9BW4501	9BW4501 x1
			9BW4502	9BW4502 x1
			4945M	494515M x1, 494522M x1