




4269MS



10 pieces - 1/2" Torsion extension set on rail

Weight (kg) : 2.58

- Torque wrench control still required.
- Color coded and engraved with Nm and ft.lb setting.
- The torsion extensions limit the power of the impact wrench.
- Molybdenum Chrome
- Finish : phosphate sunk with painting

KING TONY	Series	Content
	1/2"	4269 90, 100, 110, 120, 135, 150, 160, 175, 190, 200 Nm
	870	260 mm
	87_0	x10