


















975560MRE



M Vassoio EVAWAVE di chiavi a bussola ed accessori 1/4" e 1/2" - 60 pezzi

- #11
- Dimensioni speciali per i cassette delle cassettiere modulari 874516BA

















		Series	Content
		1/2"	4335M 10, 11, 12, 13, 14, 15, 16, 17, 18, 19, 21, 22, 23, 24, 27, 30, 32
		1/2"	4375M E8, E10, E12, E14, E16, E18, E20, E22, E24
		1/2"	4235M 8, 9, 10, 11, 12, 13, 14, 15, 16, 17, 18, 19
		1/4"	2335M 5.5, 6, 7, 8, 9, 10, 11, 12, 13, 14
		1/4"	2755G 275555G
		1/2"	4755G 475510G
		1/4"	2178DF 2178DF
		1/4"	2223 222302, 222304



KING TONY

Enjoy your work

		4251	425105, 425110
		2792	2792
		4791	4791
	 	2813	2813
	 	4813	4813
		2571	257145