











4501MR



M Cassetta di chiavi a bussola metriche ed accessori 1/2" - 15 pezzi

Peso (kg) : 3.4
 Dimensioni L x l x h (mm) : 392x90x50

- Cassetta metallica
- Bussole - Esagonale
- Cricchetto con angolo di ripresa 11°

		Series	Content
			4335M 8 ,10 ,11 , 12 , 13 , 14 , 17 , 19 , 21 , 22 , 24 , 27
			4251 425105
			4452F 375 mm
			4779F 477910F