










4220MR



M Cassetta di chiavi a bussola metriche ed accessori 1/2" - 20 pezzi

Cassetta vuota : 814320M
Dimensioni L x l x h (mm) : 445x135x50
Peso (kg) : 3,83

- Cassetta metallica
- Bussole 12 lati
- Cricchetto con angolo di ripresa 5°

		Series	Content
		1/2"	4330M 8 , 9 , 10 , 11 , 12 , 13 , 14 , 15 , 16 , 17 , 18 , 19 , 21 , 22 , 24 , 27
		1/2"	4755G 475510G
		1/2"	4251 125, 250mm
		1/2"	4791 4791