


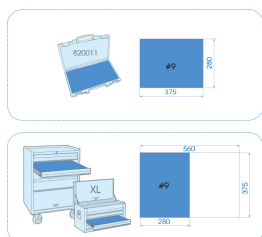
95570MRE
















M Inlegbakje uit EVAWAVE hoge dichtheidsschuim met 1/4" en 3/8" dopsleutel metrisch en accessoires - 70 dlg

Lege verpakking : EF5570
 Gewicht (kg) : 3.2

■ #9





















		Series	Content
		1/4"	2335M 3.2, 4, 4.5, 5, 5.5, 6, 7, 8, 9, 10, 11, 12, 13, 14
		1/4"	2375M E4, E5, E6, E7, E8
		1/4"	2033 T20, T25, T30, T40
		1/4"	2037 T10H, T15H, T20H, T25H, T27H, T30H
	1/4"	2792	2792
	1/4"	2221	50, 100 mm
	1/4"	2452	245205F
	1/4"	2755G	275555G



KING TONY

Enjoy your work

			3335M	6, 7, 8, 9, 10, 11, 12, 13, 14, 15, 16, 17, 18, 19, 21, 22, 24
			3235M	8, 10, 11, 12, 14, 17
			3375M	E10, E12, E14, E16, E18
			3027	T40, T50
			3452G	345208G
			3755G	375508G
			3792	3792