


91122GPE

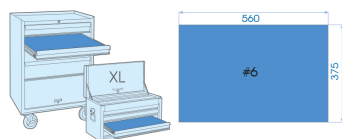








Composição EVAWAVE de saca-pinos paralelos e cônicos, talhadeiras, punções revestidos - 22 peças

Termoformado vazio : EF1122

Peso (kg) : 4.75

■ #6



	Series	Content
	761G	2.5x 185 mm, 4 x 185 mm, 6 x 185 mm, 8 x 185 mm, 10 x 185 mm
	762G	18 x 190 mm, 22 x 210 mm
	763G	2 x 185 mm, 3 x 185 mm, 4 x 185 mm, 5 x 185 mm
	764G	3 x 150 mm, 4 x 180 mm, 5 x 200 mm, 6 x 210 mm, 7 x 210 mm, 8 x 220 mm, 9 x 220 mm, 10 x 230 mm, 12 x 250 mm, 14 x 290 mm, 16 x 350 mm