


1120MR





Chave hexagonal extra longa

DIN ISO 2936



- Métrico
- Versão extra-longa
- aço SNCM + V
- Esfera tipo ponta Desvio 30º
- Acabamento em cromo polido



	Tamanho tip (mm)	L (mm)	l (mm)	Peso (g)
112015MR	H1.5	92	16	1
112002MR	H2	102	18	3
112025MR	H2.5	115	21	5
112003MR	H3	129	23	9
112004MR	H4	144	29	17
112005MR	H5	165	33	31
112006MR	H6	186	38	51
112007MR	H7	197	41	73
112008MR	H8	208	44	99
112010MR	H10	234	50	174