


2539MR01AM




































M Jogo de chaves de caixa 1/4" com acessórios métricos- Série Atom - 39 peças

Dimensões C x L x A : 175 x 98.5 x 55

- Endireitamento automático dos suportes das pontas na abertura da caixa (design patenteado)
- Eixo de rotação integrado
- Abertura rápida





		Series		Content
			2335M	5, 5.5, 6, 7, 8, 9, 10, 11, 12, 13, 14
			1025P	PH1, PH2, PH3
			102512P	PH2
			1025Z	PZ1, PZ2, PZ3
			1025T	T10, T15, T20, T25, T27, T30, T40
			1025S	4.0, 5.0, 6.0
			1025H	H2.5, H3, H4, H5, H6
			2773GS	277355GS
			2176DF	2176DF
	 		2141*	2141
			2221	222102, 222104
			2793	2793